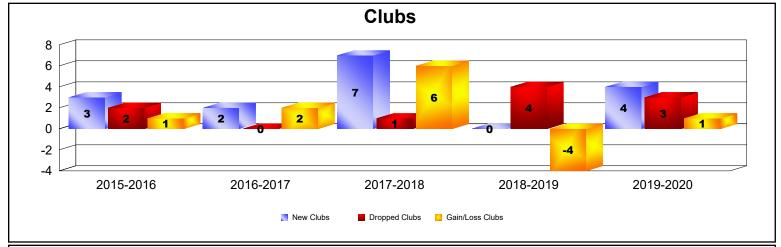
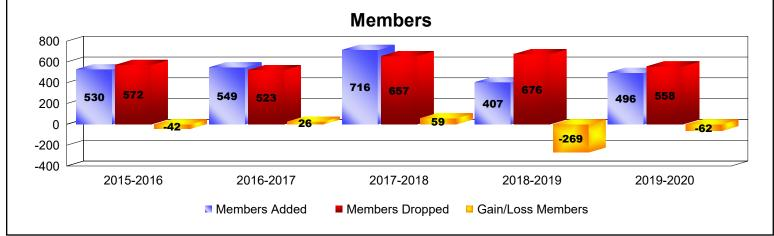
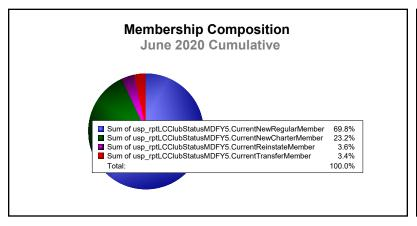
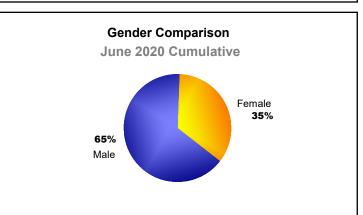
## **Multiple District 23**

Year	New Clubs	Dropped Clubs	Gain/ Loss Clubs	New Members	Charter Members	Reinstate Members	Transfer Members	Total Member Added	Total Members Dropped	Gain/ Loss Members
2015-2016	3	2	1	388	87	17	38	530	572	-42
2016-2017	2	0	2	439	73	21	16	549	523	26
2017-2018	7	1	6	503	165	29	19	716	657	59
2018-2019	0	4	-4	364	16	15	12	407	676	-269
2019-2020	4	3	1	346	115	18	17	496	558	-62
Average	3	2	1	408	91	20	20	540	597	-58









MBR0065 Page 1 of 1 9/9/2020 2:55:58AM